

Score Trend Locati inside-Н1 H1 Н4 plywo Vol Н1 Н4 Н1 Н4 Potent Soybe Navi Navi Navi od box Gap headw headw Defens Defens ial RR inds inds е е 70.94 1.5 + H4 + H4 Suppo -10 +0 - H4 -- H4 -+ H4 1 5 4 \$750. % Н1 00 + H1 + H1 Н1 + H1 \$750.0 70.94% + H4 + + H4 + -10 - H4 -- H4 -+ H4 + 1 5 +0 1.5 Support Н1 Н1 Н1 Н1 Н1 ed

Wait for one more close then short another with low risk stop



inds

1

inds

1

5

4

3

\$300.

00

Short one more. Tighten stops after new h1. don't want to give in all the way for weekly mpocs

-10

76.92

+ H4

+ H1

+ H4

+ H1

Suppo

rted

+0

- H4 -

Н1

- H4 +

Н1

+ H4

+ H1



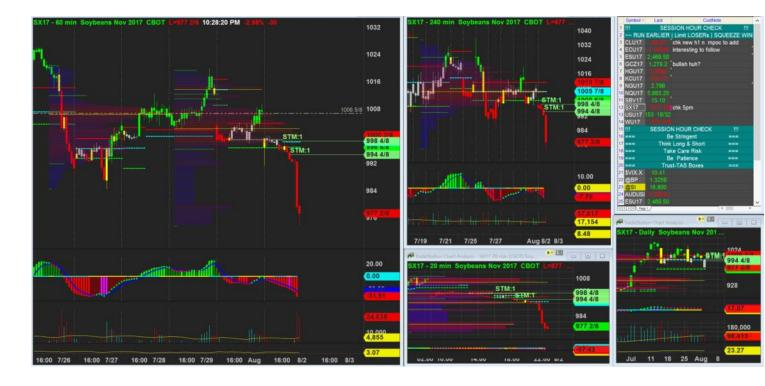
1/8/2017 20:26 - Screen Clipping

Tighteniing one stop as there was a h1 small exhaustion warning



1/8/2017 22:12 - Screen Clipping

Tighteining and watching to squeeze some profit



1/8/2017 22:28 - Screen Clipping

Still watching and waiting for m20 to give some reference



1/8/2017 23:01 - Screen Clipping

Pushing one lot to h1 small mpoc which is also m20 new hva for now.

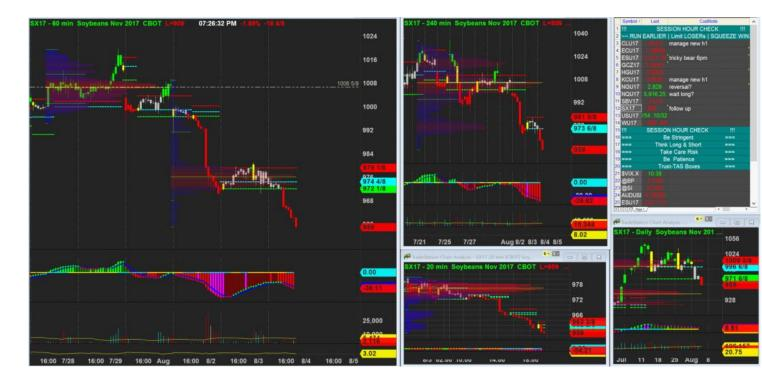


 $2/8/2017\,01:17$ - Screen Clipping Pushing down after h1 navi got -47 with vol build up and mpoc near bottom of vol congestion Staying above m20 hva for now



2/8/2017 14:29 - Screen Clipping

Didn't scale out, as h4 still got no new box this morning and h4 navi still way to go bfr oversold



3/8/2017 19:26 - Screen Clipping

AFLO, I somehow forgot to split my stops at least (if not both stop above h4 hva) so at least 1/2 get above h4 HVA then I will be able to continue ride this trend



And I also blame it to this which blinded me a bit. The main culprit still myself who drop my guard. Really No excuse.

but surely this is not quite necessary so I will remove it from my h4 chart.



3/8/2017 22:12 - Screen Clipping

Hypo stop 968.5, lets see if it hold



3/8/2017 22:59 - Screen Clipping

Tested and hold once 968.5



4/8/2017 00:15 - Screen Clipping

Nothing special



4/8/2017 01:04 - Screen Clipping

So 968.5 still good

Н1

Н1



Missed good entry at market open, was looking at my gold position.

Not critical but important to take note, don't waste money on bad entry
Will wait for re-open after the break to add more

Swing

Score	Trend	Locati on	H1 Navi	H1 Navi	H4 Navi	plywo od	inside- box		headw		H1 Defens			Soybe an
									inds	inds	е	е		
81.20	- H4 +	- H4 +	Good	+20	+30	+ H4	- H4 -	+ H4	1	2	5	3	3	\$425.

Н1

+ H1

+ H1



00

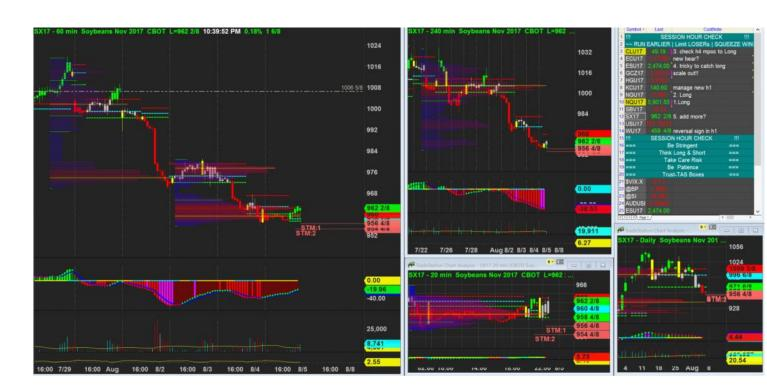
Added one more after market open higher
If bar close above box I will consider small risk add-on





4/8/2017 22:02 - Screen Clipping

Added one more



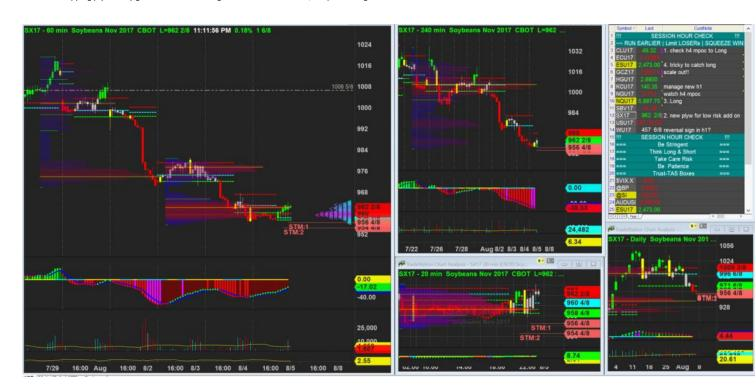
4/8/2017 22:39 - Screen Clipping

Fighting hard against 962/63 area, lots of action going on there, but so far 59/60 still see buyers coming in



4/8/2017 22:41 - Screen Clipping

A new overlapping plywS may give me chance to long one more with low risk, keep watching



4/8/2017 23:12 - Screen Clipping

Crappy mpoc shifted up as headwind?? But today session mpoc still 959.5 area



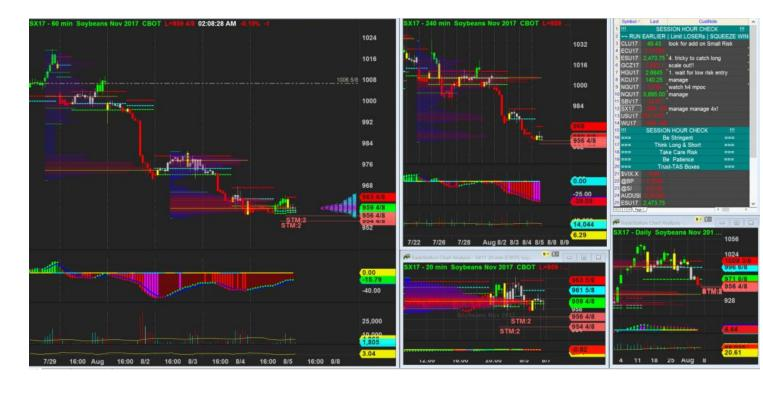
5/8/2017 00:04 - Screen Clipping

Bought one more, full load for now.



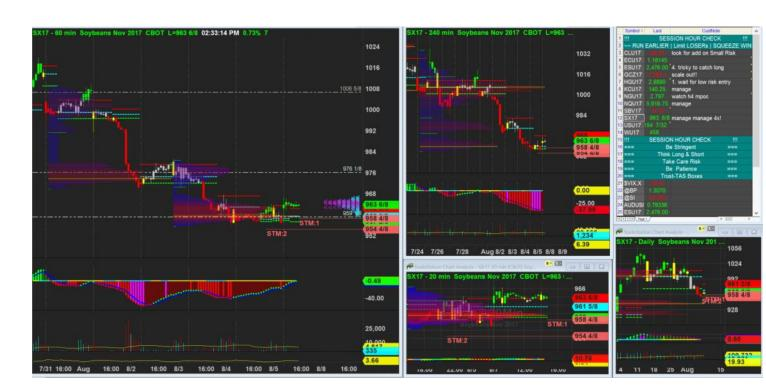
5/8/2017 01:08 - Screen Clipping

Hang in there MPOC



5/8/2017 02:08 - Screen Clipping

Is a quiet day for beans



7/8/2017 14:33 - Screen Clipping

A reset after the red bar that cut my 2 positions, so I m getting back with a small risk position and looking for a full risk position after ny re-open



7/8/2017 20:17 - Screen Clipping

Tightening after h1 make new high, looking for add on near 963.25 after re-open