

1/8/2017 22:11 - Screen Clipping

Watching for a special reset and go Long. Gonna be patient a bit here for this exceptional handling

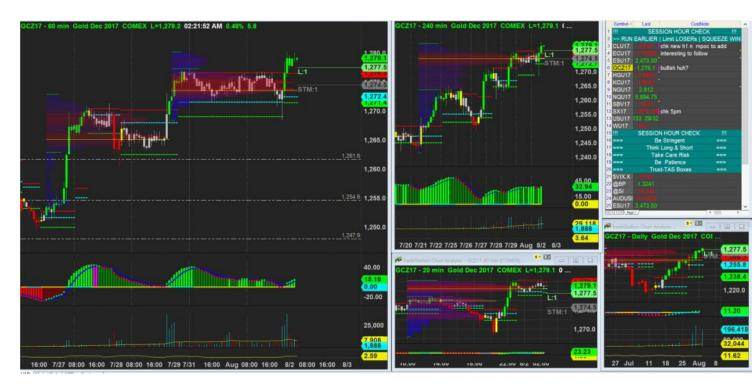


2/8/2017 00:04 - Screen Clipping

Test driv	est drive small risk position on this, consider the dip + navi hit zero as a reset in h1													
Score	Trend	Locati on	H1 Navi	H1 Navi	H4 Navi	plywo od	inside- box	Vol Gap	H1 headw inds	H4 headw inds	H1 Defens e	H4 Defens e	Potent ial RR	Gold
80.34	+ H4	+ H4	Suppo	-10	-30	- H4 +	+ H4	+ H4	1	1	5	4	2	\$700.
%	+ H1	+ H1	rted			H1	+ H1	+ H1						00

.. . .

Consider normal intial risk approach, stop below h1 plywS - 1 so stop@1270.4



2/8/2017 02:22 - Screen Clipping

Go zz and wait and see overnight what happen

Should hv waited for new box at 3am but I m too tired. Should consider nx time remove order and watch again for oppty the next day. Kinda FOMO on this trade. Will watch out. Strike 1 for this month.



2/8/2017 21:53 - Screen Clipping

# Watching out to long

	-	-												
Score	Trend	Locati on	H1 Navi	H1 Navi	H4 Navi	plywo od	inside- box	Vol Gap	H1 headw inds	H4 headw inds	H1 Defens e	H4 Defens e	Potent ial RR	Gold
72.65				+10	-20		+ H4 -		1	2	5	5	2	\$700.
%	+ H1	+ H1	Good Swing			H1	H1	+ H1						00



3/8/2017 22:02 - Screen Clipping

Out of sync on h1 n h4.



3/8/2017 23:05 - Screen Clipping

No specific trade idea. Hypo is h1 form new box and break to down side



4/8/2017 00:05 - Screen Clipping

# Still waiting for downside signal



#### 4/8/2017 01:07 - Screen Clipping

# Here we go, new h1 but normal box not particularly bearish

Score	Trend	Locati on	H1 Navi	H1 Navi	H4 Navi	plywo od	inside- box	Vol Gap		H4 headw inds	H1 Defens e	H4 Defens e	Potent ial RR	Gold
74.36 %	+ H4 + H1		Suppo rted		+10	+ H4 - H1	- H4 - H1	+ H4 + H1	3	2	5	3	3	\$400. 00

Still good enough to try

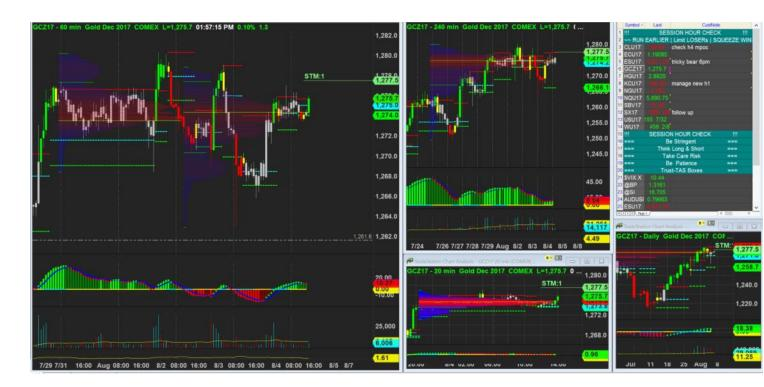


4/8/2017 10:18 - Screen Clipping

Inside box looks better?	

5	core	Trend	Locati	H1	H1	H4		inside-	Vol	H1	H4	H1	H4	Potent	Gold
			on	Navi	Navi	Navi	od	box	Gap	headw	headw	Defens	Defens	ial RR	
										inds	inds	е	е		
7	9.49	+ H4	- H4 +	No	+10	+10	+ H4 -	- H4 +	+ H4	1	2	5	4	3	\$450.
	%	+ H1	H1	Good			H1	H1	+ H1						. 00
				Swing											

Not bad at all



4/8/2017 13:57 - Screen Clipping

Shorted but not looking good for now



### 4/8/2017 19:38 - Screen Clipping

Looking at h1 for another re-break below box to short one more contract



4/8/2017 19:55 - Screen Clipping

Giving in 4 ticks for my stop, bcz I would like to stay above h4, lately not been vigilant enough to cover h4 key level. Will focus.



4/8/2017 20:02 - Screen Clipping

3031 31101	teu anoti	ici onc												
Score	Trend	Locati on	H1 Navi	H1 Navi	H4 Navi	plywo od	inside- box	Vol Gap	H1 headw inds	H4 headw inds	H1 Defens e	H4 Defens e	Potent ial RR	Gold
78.63	+ H4	- H4 +	No	+10	+10	+ H4 -	- H4 +	+ H4	2	2	5	4	3	\$410.
%	+ H1	H1	Good			H1	H1	+ H1						00
			Swing											



4/8/2017 21:41 - Screen Clipping

Watching out for more information to tighten my risk again. For now, one stop above m20 HVA and one stop above last bigbar High from H1



### 4/8/2017 22:04 - Screen Clipping

Pushing down my stop with 1 stay above h1 last bar high and another referencing m20 HVA + 1.0  $\,$ 



4/8/2017 22:32 - Screen Clipping

Still waiting for m20 new box to tighten again



4/8/2017 23:10 - Screen Clipping

#### Pushing down a bit more

One above h1 last bar high, another down to just above m20 mid mpoc

Still waiting for m20 new box and give some breathing space for the bear to break last week  $\ensuremath{\mathsf{MPOC}}$ 



5/8/2017 00:14 - Screen Clipping

Push down again, staying between 2 small vol profile, after m20 bottom MPOC get more significant than middle one



5/8/2017 00:26 - Screen Clipping

Give back a bit for h4 LVA as defense, since h1 not OS yet



5/8/2017 01:04 - Screen Clipping

New h1 forming, I m staying where I m now while waiting for that

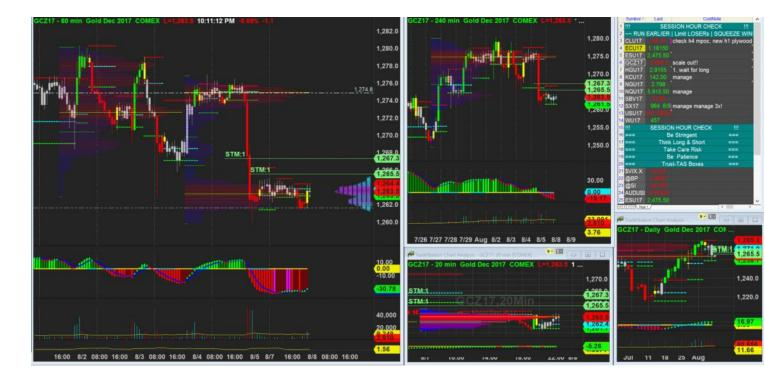


5/8/2017 02:05 - Screen Clipping One stay put One above new h1 + 1.0 Both above h4 LVA Didn't scale out bcz h4 could hv more to go and h1 got no exhaustion warning

07:47:34 PM 1,282.0 1,280.0 1,280.0 1,275.0 1,278.0 1,270.0 1,276.0 1,267. i, 1,274.0 1,260.0 1,272.0 1,255.0 1,250.0 STM:1 1.268 STM:1 1,265. 30.00 1 1. I<sup>nn</sup> 1. IF -1,260.0 7/26 7/27 7/28 8/8 STM:1 1,265.5 1 - EUS 0 -10.00 1,240.0 1,270.0 TM:1 1,267 1,220.0 TM-1 1,265.5 40,000 6.97 20,000 11.65 08:00 16:00 8/2 08:00 16:00 8/3 08:00 16:00 08:00 16:00 16:00

7/8/2017 19:47 - Screen Clipping

Tightening after another new h1 lower HVA.



# 7/8/2017 22:11 - Screen Clipping

Looks ok h4 navi still bearish. H1 failed to make new high despite navi turning up a little. Keep my stop untill new box for now



7/8/2017 23:06 - Screen Clipping

Still looking good....doji in h1 tested h1 hva n failed to break



8/8/2017 00:05 - Screen Clipping

ok I tighten again bcz h1 turn bullish to just aboe prior bar high