1/8/2017 15:50 - Screen Clipping

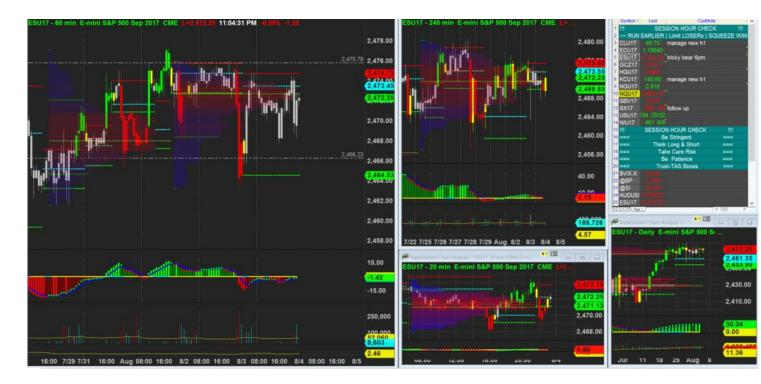
Not chasing long

140t ciius	6 101.16													
Score	Trend	Locati on	H1 Navi	H1 Navi	H4 Navi	plywo od	inside- box	Vol Gap		H4 headw inds	H1 Defens e	H4 Defens e	Potent ial RR	S&P 500
65.81	+ H4	+ H4	Suppo	-10	+0	- H4 -	- H4 -	+ H4	1	2	5	2	1	\$425.
%	+ H1	+ H1	rted			H1	H1	+ H1						00



3/8/2017 21:58 - Screen Clipping

H4 turning bearish. H1 navi not lloking smooth but supported at -0.27 Would consider pull back short but 100bars map looks ugly so I will hold on for now.



3/8/2017 23:04 - Screen Clipping

H4 close n sit on h4 Iva. Still watching, no specific trade idea for now



4/8/2017 00:00 - Screen Clipping

If h4 close below later, then I can consider short from h1 MPOCs

Score	Trend	Locati on	H1 Navi	H1 Navi	H4 Navi	plywo od	inside- box		H1 headw inds		H1 Defens e	H4 Defens e	Potent ial RR	
68.38	+ H4	- H4 -	Suppo	+0	+0	+ H4	- H4 -	+ H4	2	3	4	4	2	\$200.
%	+ H1	H1	rted			+ H1	H1	+ H1						00

Not too bad for low risk entry



4/8/2017 01:10 - Screen Clipping

Unlikelyu to short if it is too late for a sell limit, I need to zz by then

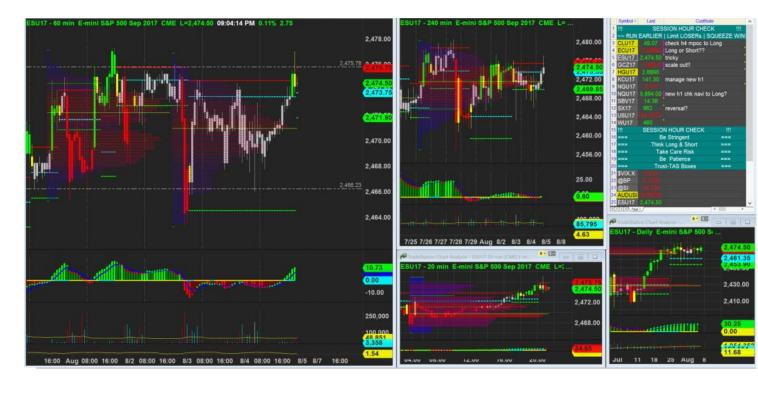


4/8/2017 18:59 - Screen Clipping

Not going for low risk short here as h1 mpoc as headwind



Score	Trend	Locati on	H1 Navi	H1 Navi	H4 Navi	plywo od	inside- box	Vol Gap		H4 headw inds			Potent ial RR	S&P 500
60.68			No Good Swing	-10	+0	- H4 - H1	- H4 - H1	+ H4 + H1	1	1	3	4	0.75	\$500. 00



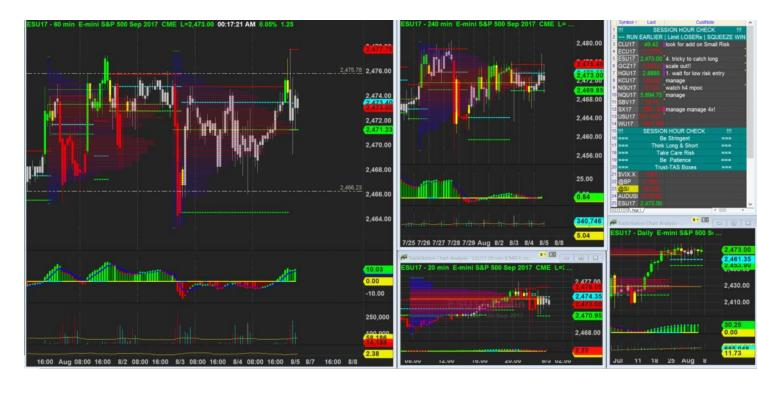
4/8/2017 21:04 - Screen Clipping

Waiting for more info to consider Long Or even short



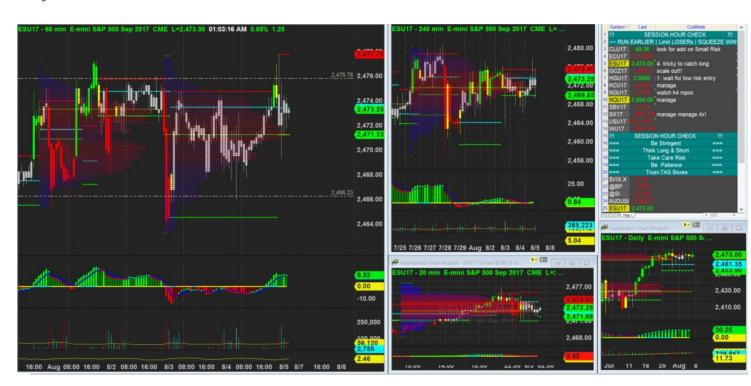
4/8/2017 22:28 - Screen Clipping

If break above 2477.75 I can consider long but not further than 2479 H1 is plyw now and within prior h1 (original breakout) 30% range But need h4 to close above box first.



5/8/2017 00:17 - Screen Clipping

Waiting for a h4 close above 2475.75



5/8/2017 01:03 - Screen Clipping

Watching watching watching



5/8/2017 02:03 - Screen Clipping

Watching watching watching



7/8/2017 22:12 - Screen Clipping

Score	Trend	Locati on	H1 Navi	H1 Navi	H4 Navi	plywo od	inside- box	Vol Gap		H4 headw inds	H1 Defens e	H4 Defens e	Potent ial RR	S&P 500
70.09	+ H4	+ H4	Refre	-10	-10	- H4 -	- H4 +	+ H4	1	1	5	3	1.5	\$300.
%	+ H1	+ H1	shed			H1	H1	+ H1						00

Looks ok. Will watch a close above both h1 n h4 2476.25

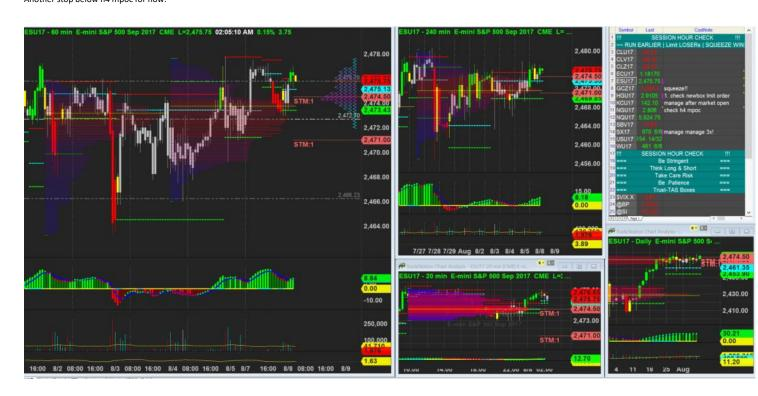


8/8/2017 00:01 - Screen Clipping

Ok here it comes.... To test the level....



8/8/2017 01:04 - Screen Clipping Done the deal. Good to practice small risk position. One stop below breakbar low - 1point Another stop below h4 mpoc for now.



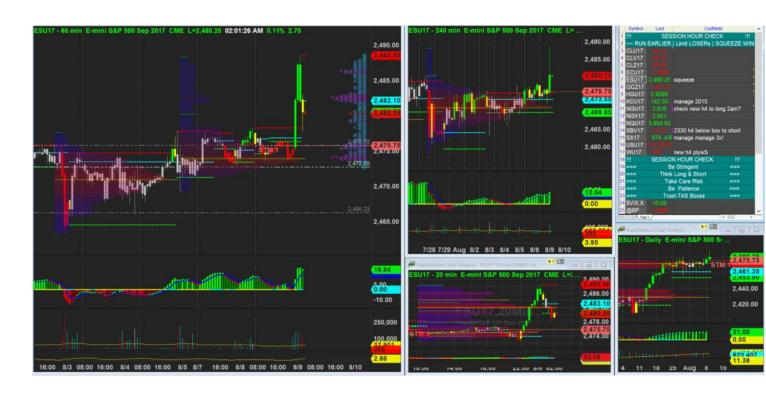
8/8/2017 02:05 - Screen Clipping

Stay put my stop, adding one more for h4 close above box



8/8/2017 02:07 - Screen Clipping

Added one small risk addon



9/8/2017 02:01 - Screen Clipping

tightening after new h1 quite far so no choice I give up h1 mpoc, staying below h1 old plyw for now